

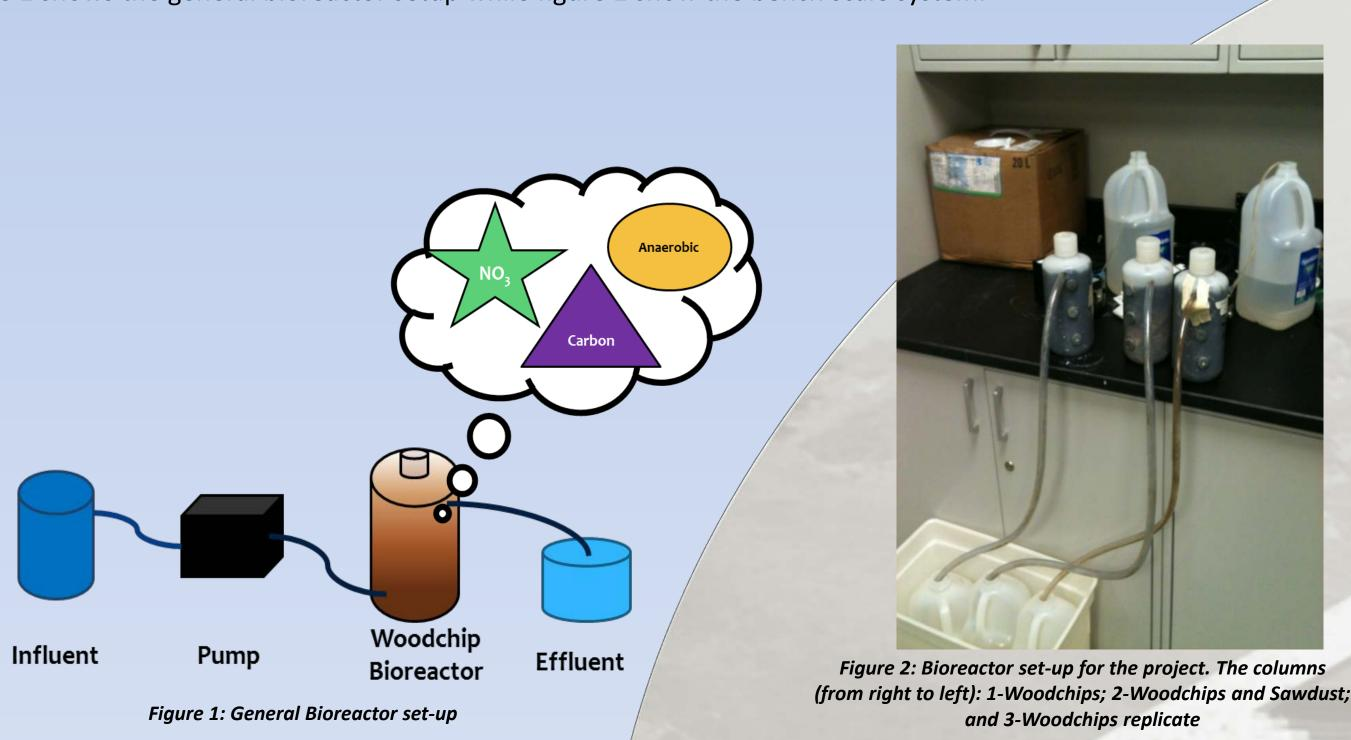


Introduction: Spadra Basin is the main source of drinking water for Cal Poly Pomona. Unfortunately, because of the high levels of NO₃⁻ are the result of an extensive agricultural history in the area by which NO₃⁻ leached into the ground water from fertilizer use. Consumption of excess NO₃⁻ is especially hazardous to infants in the fact that it inhibits the ability of blood to transport oxygen, resulting in Blue-Baby Syndrome or death. In order to comply with health standards, water from the basin is blended with imported water from the basin is blended wa as NO_{3⁻). However, the method of blending groundwater with imported water proves to be costly and non sustainable. As such, the use of natural treatment systems, like woodchips bioreactors, have been studied because of its effectiveness to remove NO₃⁻ through denitrification. Denitrification is a naturally occurring process performed by microorganisms under anaerobic, and non sustainable.} NO-3 and carbon rich conditions, through which NO3- is reduced to nitrogen gas, the process may conclude at one of its intermediate phases depending on the conditions of the environment. Sulfate, which is also present in the groundwater, inhibits the reduction of nitric oxide to nitrous oxide. Additionally, carbon limitation and the presence of oxygen will also inhibit the denitrification process. The process is shown below:

Purpose: This study conducted the analysis of the bioreactor and its limitations for nitrate removal, as well as the investigation of the microbial population extracted from the woodchips used as bio-media.

Phase I: Bioreactor Analysis

The bioreactor under anaerobic conditions, with nitrate and carbon rich conditions facilitate the denitrification process. The influent groundwater was pumped through the bioreactor from the bottom to the top to ensure a long enough contact time between the influent and the media. The effluent water flowed out of the system, collected and analyzed. Figure 1 shows the general bioreactor setup while figure 2 show the bench scale system.



Methods and Materials

For this project, three (3), 1.0 Liter bioreactor columns were set up: two (2) with woodchips as the media and one (1) with a mix of sawdust and woodchips as media. The use of sawdust provides an additional source of carbon for the microbial population in the columns. The porosity of each column was found prior to the start of the project. Influent groundwater was collected and replenished daily. Groundwater was run through each system at an average flow rate of 1.0 ml/min. Two pumps, with dual channels were used. For the first seven (7) days, DI water was pumped through the system to establish a constant flow rate through the columns. From day 8 to 24, groundwater was pumped through the system. From day 25 to 41, a 5 mM concentration of disodium succinate ($C_4H_4Na_2O_4$) was injected into each column through rubber ports to determine if the groundwater was carbon limited (figure 3). An Ion Chromatograph (IC) was used to analyze the nitrate, nitrite, and sulfate levels in the influent and effluent on a daily basis (figure 4). Influent nitrate levels ranged from 34 mg/L to 95 mg/L (as NO_3^{-}).




Figure 3: Injection of succinate through the use of rubber ports positioned 1inch apart along the length of the column



Figure 4: Ion Chromatograph used to analyze the concentration of nitrate in the influent and effluent.



Acknowledgements

I would like to thank the following people for their support. Without them, this project would not be possible: Dr. Marcia Murry-Ewers from the Biological Science Department CPP; Dr. Julia Maresca and Valentina Beneski from the University of Delaware; George Lwin, Joe Phillipy, and Leon Krebs from Cal Poly Pomona Facilities Planning & Management; McNair Scholars Program; LSAMP; Cal Poly Pomona W. K. Kellogg Foundation; my friends and family for their love, support, and patience.

Analyzing Microbial Populations in Woodchip Bioreactors Author: Samayyah Williams Mentor: Dr. Monica Palomo

Results: Phase I

All three columns displayed evidence of carbon limitation in the groundwater. Prior to the addition of succinate, systems with woodchips only, showed an average removal of 23 % of influent nitrate (see figure 5). The system with woodchips and sawdust removed an average of 39% (see figure 6). The addition of sawdust helped to confirm that the system was carbon limited. With the addition of succinate, nitrate removal increased significantly for in both systems, with woodchips and sawdust system showing the most dramatic increase. The woodchip system had an average removal of 86 % and the woodchips and sawdust system an average of 93% (see figures 5 and 6). Figure 7 displays sample results from the IC analysis.

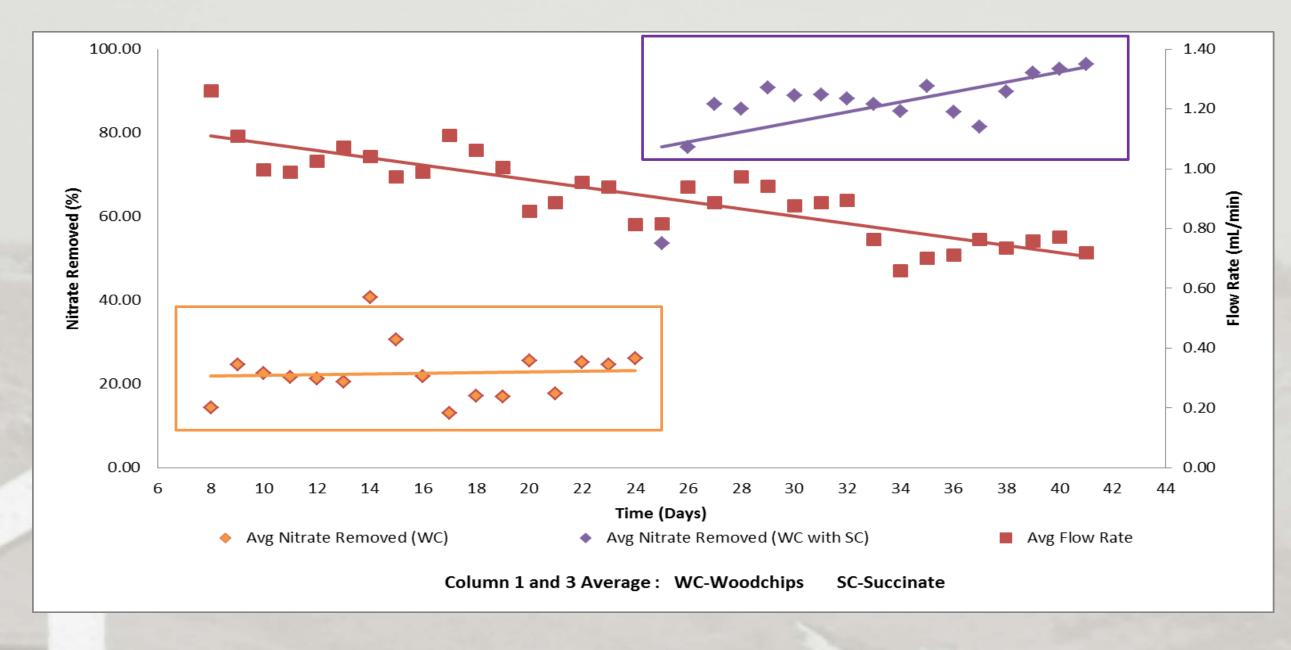


Figure 5: The average of the woodchip system results. Nitrate Removed (%) and Flow Rate (mL/min) vs Time (Days); The average flow rate of the two systems was maintained at a constant 1.0 mL/min. Days 8-24 (without succinate indicated by an orange square) show a nitrate removal of percent 23%; Days 25-41 show (with succinate indicated by a purple square) show a nitrate removal of 86%.

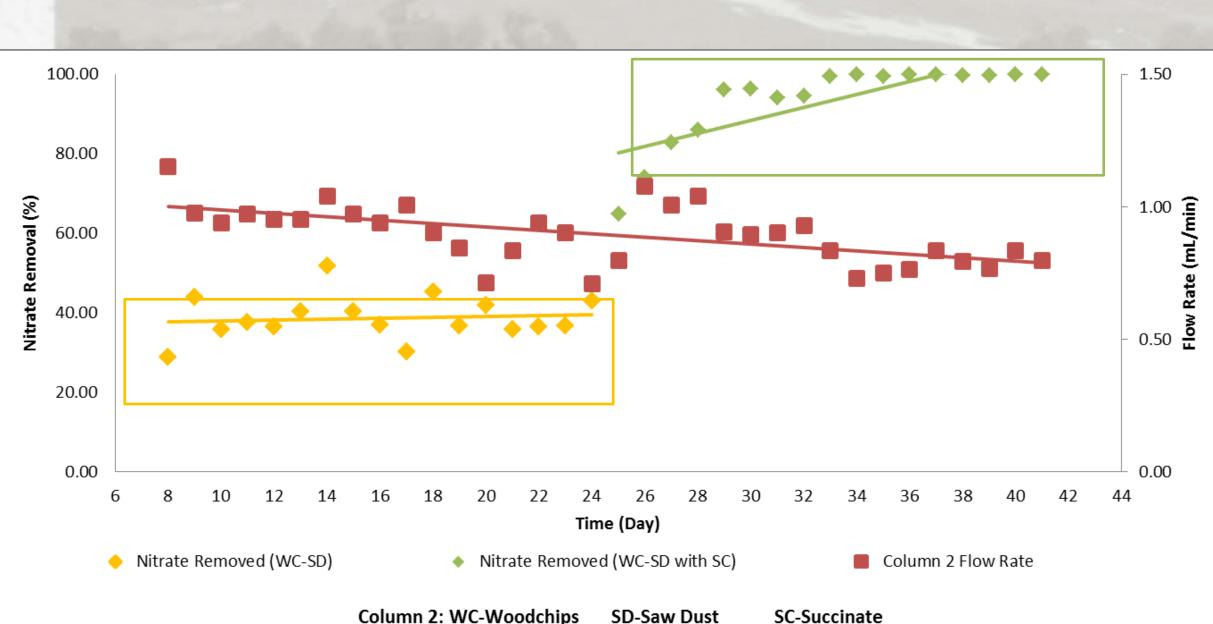
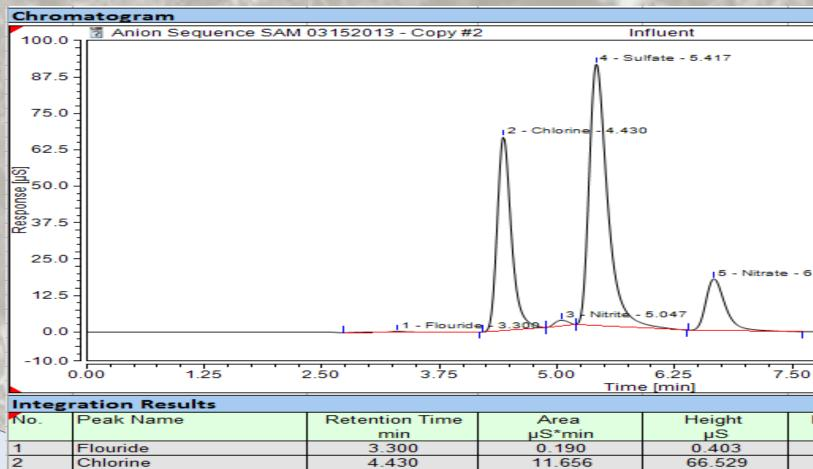


Figure 6: Woodchips and sawdust system results. Nitrate Removed (%) and Flow Rate (mL/min) vs Time (Days); The flow rate was maintained at a constant 1.0 mL/min throughout the project. Days 8-24 (without succinate indicated by the yellow square) show a nitrate removal of percent 38%; Days 25-41 show (with succinate indicated by the green square) show a nitrate removal of 93%.



5 04

6.667

Vitrite

Sulfate

5 Nitrate

N.a. prinospin

Total:

Figure 7:Sample Ion Chromatograph from March 15 2013 influent reading. The X Axis indicated the run time for analysis (12 minutes) and the Y Axis indicates the conductive response of each anion. The gold box indicates the influent results of nitrate, a concentration of 42.82 mg/L.

Nitrate $(NO_3) \rightarrow Nitrite (NO_2) \rightarrow Nitric Oxide (NO) \rightarrow Nitrous Oxide (N_2O) \rightarrow Nitrogen gas (N_2)$



		ECD_1
5.667		
8.75	10.00	11.25 11.98
Relative Area	Relative Height	Amount
% 0.52	% 0.23	0.5190
31.66	37.74	57.6893
0.88	1.13	3.8373
55.48	50.86	187.0215
n a	n a	
11.46	10.05	42.8199
11. a .	II.a.	II.a.
100.00	100.00	

Results indicate that the groundwater has both excessively high levels of nitrate and low levels of carbon. The woodchip-sawdust system shows that the microbial population utilized that additional source of degradable carbon from the sawdust to increase nitrate removal. Further, the results show a significant increase in nitrate removal when a more readily source of carbon, the succinate, was added to all of the systems.

In addtion, sulfate levels in the influent and effluent remained at high averaging at 277 mg/L in the influent and 293 mg/L in the effluent, but showed no significant increase or decrease when run through the systems. Sulfate is an inhibitor in the denitrification process, specifically in the reduction of nitric oxide (NO) to nitrous oxide (N_2O), and will need to be removed for more effective denitrification. Future studies will analyze the effect sulfate has on the bench system.

Phase II: Microbial Analysis

Phase II consisted of analyzing the microbial population in the bioreactor to determine: • the presence of bacteria in the system;

- the type of bacteria present;
- the response of the bacterial community to succinate addition.

A PCR analysis using specific primers will be used to amplify DNA of the bacteria present in the reactor, while pyrosequencing will confirm the type of bacteria present.

Woodchip samples were removed during each portion of the bioreactor phases (without succinate and with succinate). DNA was extracted through a bead beating method. An electrophoresis gel (see figure 8) was made using agrose and 1x TAE and injected with the sample in the following order: DNA Ladder (1kb ladder); (1) Woodchip system no succinate; (1a) Woodchip system with succinate; (2) Woodchip-sawdust system without succinate; (2a) Woodchip-sawdust system with succinate; (3) Redundant woodchip system without succinate; and (3a) redundant woodchip system with succinate.





Figure 9 confirms the presence of DNA within each of the three columns. Each of the DNA smears are roughly 1kb in size. A PCR analysis will need to be performed to determine the type of denitrifying present.



Conclusions and Future Work

- required to reduce nitrate to nitrogen gas.
- addition of added sources of carbon.
- study the effects of sulfate to the bioreactors.



Method and Materials

Figure 8 shows an electrophoresis set up used for the DNA gel.

Results: Phase II

Figure 9 shows the results of the electrophoresis gel. The smears indicate the presence of DNA in each of the

Based on the results of the column analysis, it is evident that the groundwater extracted from Spadra Basin is carbon limited. Low levels of carbon inhibit the denitrification process because the microbial population lacks the energy source

• Despite this fact, a denitrifying microbial community was able to establish and adequately reduce nitrate with the

• For future studies, a PCR analysis will be conducted to determine the type of denitrifying bacteria present as well as